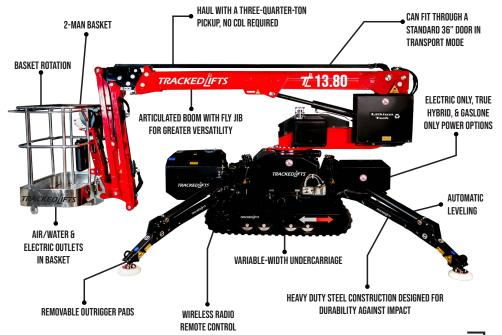
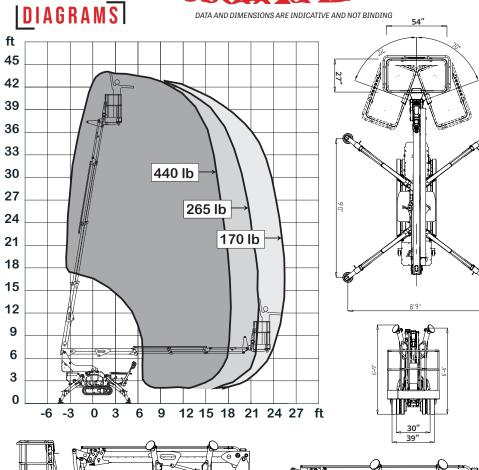
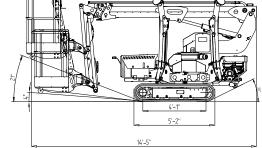
44' WORKING HEIGHT

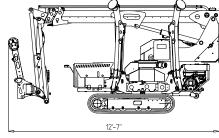


## **ISPECIFICATIONS**

|                                     | <del></del>                     |
|-------------------------------------|---------------------------------|
| Max. working height                 | 44'                             |
| Max. outreach                       | 25'7"                           |
| Max. basket load                    | 440 lbs                         |
| Basket size                         | 4'6" x 2'3" (2-man basket)      |
| Basket rotation                     | ± 70° (± 90° with 1-man basket) |
| Turret rotation                     | 360° non-continuous             |
| Traveling length                    | 12'7" (14'5" with basket)       |
| Traveling height                    | 6'6"                            |
| Traveling width                     | 30" narrow mode / 39" wide mode |
| Outrigger Spread                    | 8'9" x 9'                       |
| Battery                             | 24V Lithium Ion Hybrid Power    |
| Gasoline Engine                     | Honda Gasoline, 10 HP           |
| Total weight                        | 3,638 lbs                       |
| Gradability, max. across slope      | 21% (12°)                       |
| Gradability, max. up and down slope | 29% (16°)                       |
| Deployment ability on slopes up to  | 29% (16°)                       |







## **ADD-ON OPTIONS:**

- · White Rubber Non-Marking Tracks
- ville Rubbel Noll-Walking Hacks
- · Custom Colors

- · Electric power only
- Gasoline power only
- 1-man Basket